
Employee Self Serve Portal



Login through completepayroll.com from any computer, anywhere!







To Register yourself using a recent paystub from Complete Payroll

Secure User Login New User Registration	Forgot Password	Current	
Setup Your Credentials	Provide Pay Information	Total Earnings	
Enter credentials to use for validation.	Answers are found on your pay statement.	Total Faminos : 28:33 283:30 1120:80 Total Deductions 283:30 1120	0.80
Must be at least 8 characters long and contain at	least 1	NET PAY 188.93 Total Direct Deposits 188.93 Check Amount 000	000
Letter, 1 number and 1 symbol.	Company Code		
Login Name	required [1]		
required	SSN		
Password	required		
required	Check Number		

Company Code

-99987547

1/30/2014

Earnings

Check

Number

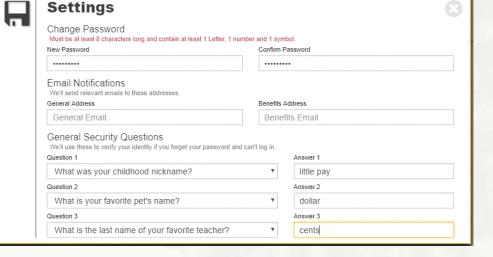
Using the same Password, setup Security Questions – in case you forget your password in the future.

Click the Diskette to save.

required

required

Current Total Farnings



ABC Demo Company

Deductions

Medicare (233.30)

NY (M/1) (233.30) Net Checking

Pretax Health

14,46

25 93 188.93 50:00 60 19

1083 (30 Fed (M/1) (233.30

37,50 OASDI (233.30)



Confirm Password

required

Register Me

Enter Username and Password to Sign In

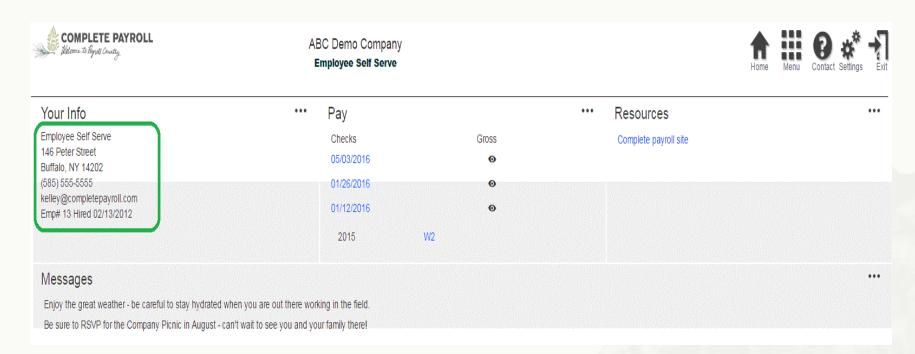


Employee Porta

Secure User Login	Forgot Password			
Please Log In Enter your credentials for access. User Name cpayroll Password		Welcome to your employee self-serve portal Please sign in with your credentials to continue		
I forgot my password Sign In		Take me to the mobile version of this website		

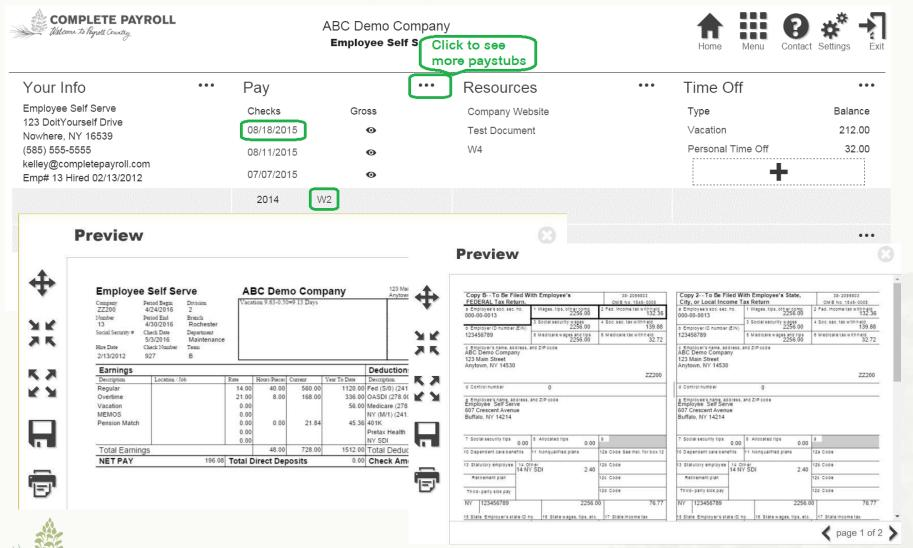


View employee information quickly and easily

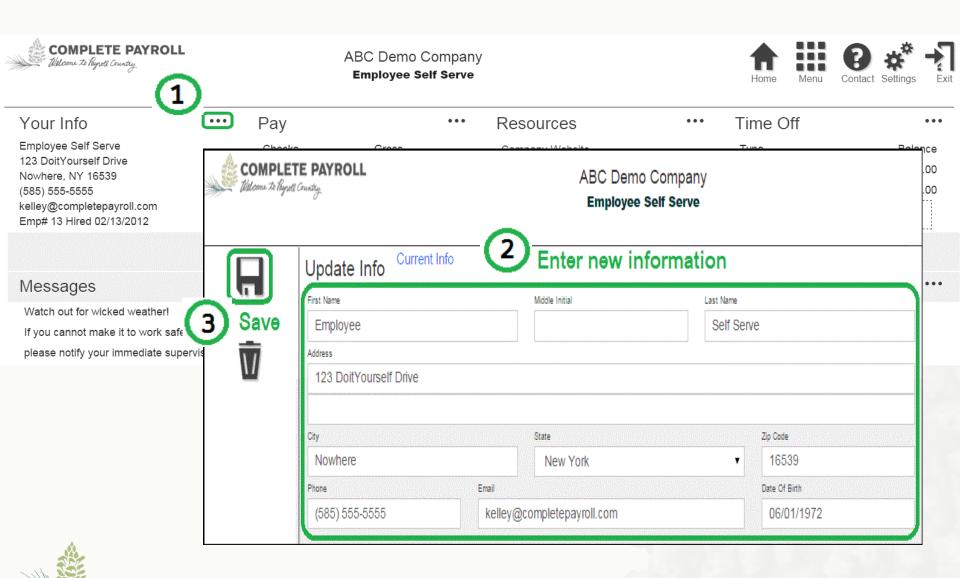




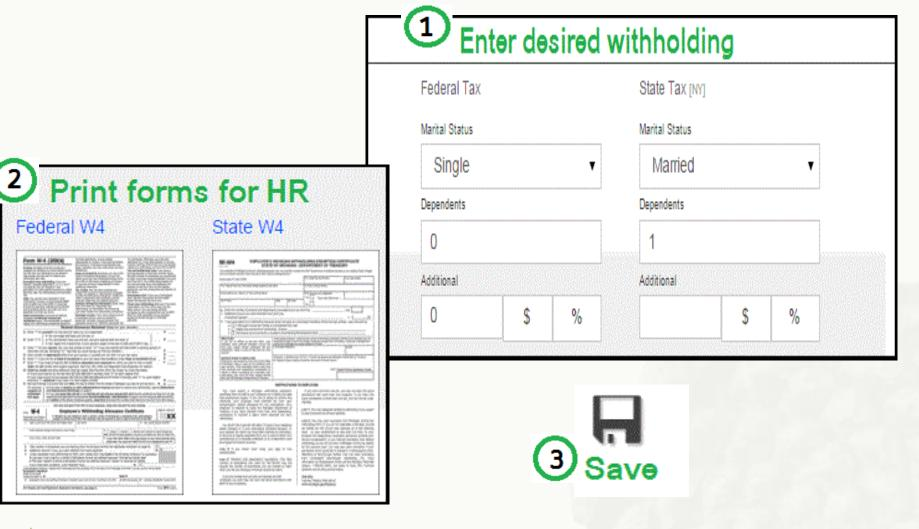
Click to view paystubs or W-2s



Request Personal Information Changes...



...And Payroll Tax Withholding Updates





Note: Forms must be submitted and approved before changes will take effect.

Click the Settings icon to manage your password and security questions

